

Technical data

Nominal power: 2.2 W Operating voltage: 5 VDC Nonimal flux (full brightness) : 190 LM CRI> 97 RA -Red color R9> 95 Charging time: 3 Hours (5V 2A charger) Service time: 10 Hours with full brightness Service time: 20 Hours with 50% brightness Defalut brightness: 100 % Battery capacity: 5,000 mAH Lamp shade material: Aluminum Charging dock: USB type C Working temperature: -20°C ~ 35°C 1 M type C cable included in package

Safety class: III SELV IP 54 Safety standard: CE Over charge protection: Yes Over discharge protection: Yes Low battery indicator light: Yes

Operation

Turn on your CALIDA MINI by slightly touching the \mathbf{U} on the top of the lamp shade.

Touch the **U** again to turn off the lamp.

Dimming: keeping touching the \mathbf{U} for at least 2 seconds to dim the brightness up or down.

Charging: please charge your CALIDA MINI when the indicator light on the lamp base turns to red which indicates low battery capacity. The indicator light will turn to green when the battery is fully charged. The USB type C dock is water proof, however, please keep the product away from wet locations while charging to avoid damage.

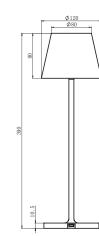
Caution

The product contains Li-on batteries inside. Please keep it away from fire, strong vibration, exposure to direct sunshine or any improper use.

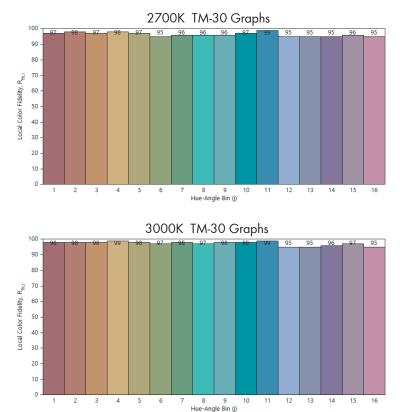
Optional accessory

- 5V 2A power adapter (IP 20)









Technical data

Nominal power: 2.2 W Operating voltage: 5 VDC Nonimal flux (full brightness) : 190 LM CRI> 97 RA -Red color R9> 95 Charging time: 3 Hours Service time: 10 Hours with full brightness Service time: 18 Hours with 50% brightness Default brightness: 100 % Battery capacity: 5,000 mAH Lamp shade material: Aluminum Charging dock: USB type C Working temperature: -20°C ~ 35°C 1 M type C cable included in package

Safety class: III SELV IP 54 Safety standard: CE Over charge protection: Yes Over discharge protection: Yes Low battery indicator light: Yes

Operation

Turn on your CALIDA MINI by slightly touching the \boldsymbol{U} on the top of the lamp shade.

Touch the **U** again to turn off the lamp.

Dimming: keeping touching the \mathbf{U} for at least 2 seconds to dim the brightness up or down.

Charging: please charge your CALIDA MINI when the indicator light on the lamp base turns to red which indicates low battery capacity. The indicator light will turn to green when the battery is fully charged. The USB type C dock is water proof, however, please keep the product away from wet locations while charging to avoid damage.

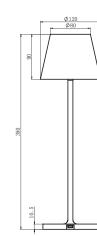
Caution

The product contains Li-on batteries inside. Please keep it away from fire, strong vibration, exposure to direct sunshine or any improper use.

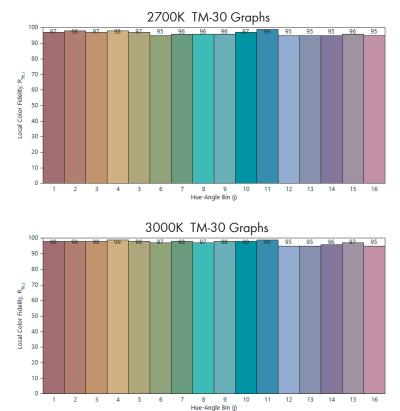
Optional accessory

- 5V 2A power adapter (IP 20)









Technical data

Nominal power: 2.2 W Operating voltage: 5 VDC Nonimal flux (full brightness) : 190 LM CRI> 97 RA -Red color R9> 95 Charging time: 3 Hours Service time: 10 Hours with full brightness Service time: 18 Hours with 50% brightness Default brightness: 100 % Battery capacity: 5,000 mAH Lamp shade material: Aluminum Charging dock: USB type C Working temperature: -20°C ~ 35°C 1 M type C cable included in package

Safety class: III SELV IP 54 Safety standard: CE Over charge protection: Yes Over discharge protection: Yes Low battery indicator light: Yes

Operation

Turn on your CALIDA MINI by slightly touching the \boldsymbol{U} on the top of the lamp shade.

Touch the **U** again to turn off the lamp.

Dimming: keeping touching the \mathbf{U} for at least 2 seconds to dim the brightness up or down.

Charging: please charge your CALIDA MINI when the indicator light on the lamp base turns to red which indicates low battery capacity. The indicator light will turn to green when the battery is fully charged. The USB type C dock is water proof, however, please keep the product away from wet locations while charging to avoid damage.

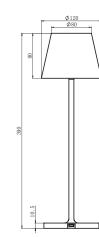
Caution

The product contains Li-on batteries inside. Please keep it away from fire, strong vibration, exposure to direct sunshine or any improper use.

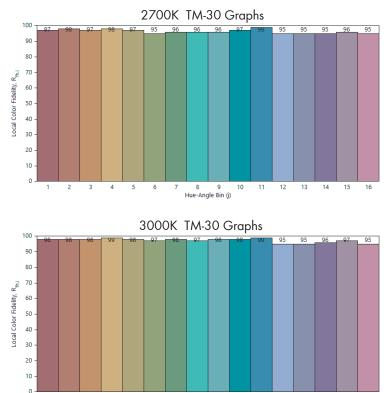
Optional accessory

- 5V 2A power adapter (IP 20)









7

8 9 Hue-Angle Bin (j) 10 11 12 13 14 15

4 5 6

2 3

Technical data

Nominal power: 2.2 W Operating voltage: 5 VDC Nonimal flux (full brightness) : 190 LM CRI> 97 RA -Red color R9> 95 Charging time: 3 Hours Service time: 10 Hours with full brightness Service time: 18 Hours with 50% brightness Default brightness: 100 % Battery capacity: 5,000 mAH Lamp shade material: Aluminum Charging dock: USB type C Working temperature: -20°C ~ 35°C 1 M type C cable included in package

Safety class: III SELV IP 54 Safety standard: CE Over charge protection: Yes Over discharge protection: Yes Low battery indicator light: Yes

Operation

Turn on your CALIDA MINI by slightly touching the \boldsymbol{U} on the top of the lamp shade.

Touch the **U** again to turn off the lamp.

Dimming: keeping touching the \mathbf{U} for at least 2 seconds to dim the brightness up or down.

Charging: please charge your CALIDA MINI when the indicator light on the lamp base turns to red which indicates low battery capacity. The indicator light will turn to green when the battery is fully charged. The USB type C dock is water proof, however, please keep the product away from wet locations while charging to avoid damage.

Caution

The product contains Li-on batteries inside. Please keep it away from fire, strong vibration, exposure to direct sunshine or any improper use.

Optional accessory

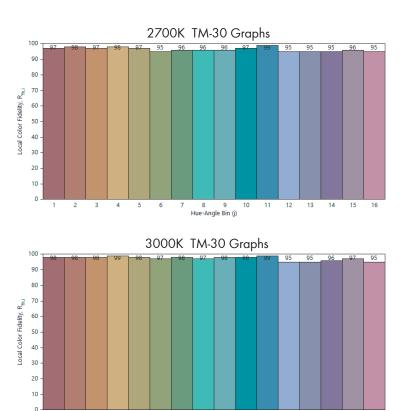
- 5V 2A power adapter (IP 20)







CALIDA MINI CORTEN



7

8 9 Hue-Angle Bin (j) 10 11 12 13 14 15

4 5 6

2 3

Technical data

Nominal power: 2.2 W Operating voltage: 5 VDC Nonimal flux (full brightness) : 190 LM CRI> 97 RA -Red color R9> 95 Charging time: 3 Hours Service time: 10 Hours with full brightness Service time: 18 Hours with 50% brightness Default brightness: 100 % Battery capacity: 5,000 mAH Lamp shade material: Aluminum Charging dock: USB type C Working temperature: -20°C ~ 35°C 1 M type C cable included in package

Safety class: III SELV IP 54 Safety standard: CE Over charge protection: Yes Over discharge protection: Yes Low battery indicator light: Yes

Operation

Turn on your CALIDA MINI by slightly touching the \boldsymbol{U} on the top of the lamp shade.

Touch the **U** again to turn off the lamp.

Dimming: keeping touching the \mathbf{U} for at least 2 seconds to dim the brightness up or down.

Charging: please charge your CALIDA MINI when the indicator light on the lamp base turns to red which indicates low battery capacity. The indicator light will turn to green when the battery is fully charged. The USB type C dock is water proof, however, please keep the product away from wet locations while charging to avoid damage.

Caution

The product contains Li-on batteries inside. Please keep it away from fire, strong vibration, exposure to direct sunshine or any improper use.

Optional accessory

- 5V 2A power adapter (IP 20)



